An Evolutionary Path for the Evolved Packet System

Marc Portoles-Comeras, Josep Mangues-Bafalluy, Andrey Krendzel, Manuel Requena-Esteso, and Albert Cabellos-Aparicio

ABSTRACT

New architectural requirements appear with the evolution of mobile networks, such as the provisioning of multihoming or offloading. In general, this requires the design of ad hoc schemes on top of the EPS, which may be seen as an indicator of the need for a back-to-basics architectural analysis. This article analyzes the basic architectural principles of the EPS, and compares them with those of SDN and LISP. We then describe an evolutionary path for the EPS, by showing how, with slight modifications inspired by SDN and LISP, future mobile carrier networks could natively fulfill some of their flexibility and scalability requirements. The key design principles for that are: a generalized use of traffic flow templates (i.e., 5-tuple flows) for more flexible IP flow handling; a full decoupling of control and user plane for flexibility; and an on-demand (or pull-based) state setting at network nodes for scalability. Some examples are given to illustrate the thesis of this article.

INTRODUCTION

As future networks are developed, they will become increasingly heterogeneous and complex. This poses new requirements, such as the need for offloading at various points of the network (e.g., mobile node or femtocell) and the need for multihoming (of mobile nodes or of entire sites). In any case, scalability will be increasingly relevant as the number of network nodes increases.

As far as mobile networks are concerned, the Evolved Packet System (EPS) [1] has been selected as the carrier network for Long Term Evolution (LTE) and LTE-Advanced (LTE-A), and is being widely adopted. However, when trying to fulfill all the above requirements, EPS systematically needs to design ad hoc schemes for each of the above problems (e.g., LIPA, SIPTO, IFOM, MAPCON, or S1-flex [2–4]), which may eventually be integrated in Third Generation Partnership Project (3GPP) specifications (Releases 10–12). But additional issues appear again in subsequent releases. For instance, the NB-IFOM work item is included in Release 13 with similar objectives [5, 6]. This patchwork may be taken as a symptom that there is some design issue. We have identified three main causes of such problems: cumbersome IP flow handling, incomplete decoupling of user and control planes, and its push-oriented state information handling.

This article discusses the design principles of EPS revolving around the above three concepts and proposes slight modifications to solve the limitations of EPS when facing such new requirements. In so doing, we evolve the EPS to embed the design principles of software-defined networking (SDN) [7] and Locator Identity Separation Protocol (LISP) [8]. In fact, LISP has been easily included in SDN frameworks, such as OpenDaylight [9], as its design principles perfectly suit those of SDN. Therefore, it may sometimes be seen as an instantiation of SDN.

Despite the hype behind SDN, only recently has the Open Networking Foundation created study groups dealing with mobile and wireless networks. There have also been some previous attempts in this direction [10, 11]. However, these approaches were more disruptive in the sense that the set of protocols used was substantially modified. On the other hand, this article proposes an alternative by which most 3GPP procedures are kept, and by means of slight modifications, such novel architectural principles are introduced in the EPS. Additionally, some of the initial proponents of SDN have identified the need to move toward an SDNv2 that better considers the needs of carriers, particularly the heterogeneity of equipment (including legacy), and hence the need for a smooth migration path [12]. Bearing this in mind, this article leverages and enhances existing technologies with concepts and principles found in more disruptive approaches. As for LISP, it shares some common design principles with EPS (e.g., separation of IP address space). However, while EPS requires ad hoc mechanisms to solve some current and future needs, such as multihoming, offloading, and scalability, LISP solves them natively.

Marc Portoles-Comeras is with Cisco Systems. He was with Centre Tecnològie de Telecomunicacions de Catalunya at the time this work was done.

Andrey Krendzel is with Huawei Techonologies Oy. He was with Centre Tecnològie de Telecomunicacions de Catalunya at the time this work was done.

Josep Mangues-Bafalluy and Manuel Requena-Esteso are with the Centre Tecnològic de Telecomunicacions de Catalunya.

Albert Cabellos-Aparicio is with Universitat Politècnica de Catalunya, Barcelona, Spain. In brief, our discussion on the architectural design principles can be classified into three main groups:

- Generalized use of traffic flow templates (TFTs¹) for more flexible IP flow handling
- Full decoupling of control and user planes for flexibility
- On-demand (or pull-based) state set up in network nodes for scalability

To illustrate this, we present some examples in which we show how, by embracing these principles, future mobile carrier networks can be simplified when fulfilling the above requirements. Moreover, adding such design principles to EPS requires significantly fewer modifications than one could imagine, making the evolutionary path toward a more future-proof mobile network easier to achieve.

ON THE ARCHITECTURAL DESIGN OF EPS, SDN, AND LISP

IP ADDRESS SPACE SEPARATION

A first important observation that stems from comparison of the EPS and LISP architectures is that both solutions offer a similar structure of the user plane. In particular, both architectures introduce one layer of indirection and divide the network into two address spaces. This allows the implementation and optimization of certain functions, like mobility.

Figure 1 (upper part) illustrates the EPS architecture for user plane connectivity to an IP network, called a packet data network (PDN) in 3GPP terminology, where IP addressing is separated into two different spaces, the internal and external addressing spaces.

There are network entities (PDN gateways, or PDN-GWs, and base stations, or eNBs in LTE terminology) that lay at the border of both address spaces and are able to encapsulate flows from the external IP address space to be routed through the internal address space. Furthermore, there is an internal user plane entity (Serving Gateway, or S-GW) that is able to reencapsulate flows between user plane nodes, and can be used to optimize certain functions.

When deploying LISP to operate intradomain we can establish a clear parallelism between the data plane structure of the network and the user plane in the EPS architecture. In particular, as Fig. 1 (lower part) illustrates, the addressing space is separated in two, creating one level of indirection between endpoint identifiers (EIDs) space and routing locators (RLOCs) space. Tunneling routers (xTRs) are the ones in charge of encapsulating (and decapsulating) flows from EID space that are routed through RLOC space. Finally, there are special elements called re-encapsulation routers (RTRs) which are used to implement and optimize certain functions that benefit from implementing middle boxes, à la S-GW in EPS.

However, despite these clear similarities in the conception of the data/user plane, the two architectures present clear differences in the way the interaction is implemented between the two address spaces. The next subsection clarifies this.

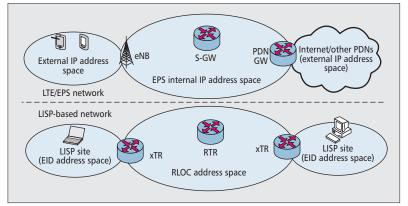


Figure 1. IP addressing architecture of LTE/EPS and LISP networks.

EMBRACING THE IP PARADIGM: IP FLOWS, IDENTIFIERS, AND ROUTING FUNCTIONS

EPS utilizes an all-IP network that provides better handling of end-user IP addresses and support for the whole system core (i.e., control plane and user plane) functions on top of IPbased communications. However, the EPS architecture still maintains some legacy architectural structures that limit the full adoption of the IP paradigm (i.e., the handling of flows based on TCP/IP header fields and identifiers/addresses, and the use of IP routing functions). This is especially evident in user plane elements.

First, the attach procedure [13] creates logical/virtual connections (called PDN connections) between user equipment (UE) and the PDN-GW that are only IP-aware at both ends, but not inside the network. Upon attachment, the system creates state in all the elements that form the user plane path toward the PDN-GW to ensure appropriate data forwarding. These virtual connections are defined as bearers, which are then used to apply appropriate quality of service (QoS) and security requirements to flows. In the uplink, the mapping between an IP flow and a bearer is done at the UE, and user's (external) IP flow information is never used again to make decisions until packets are decapsulated at the PDN-GW. The same happens with downlink flows that are only interpreted at the PDN-GW when encapsulated, and at the UE, when decapsulated.

Second, and related to the previous observation, the eNB and S-GW, in some deployment options, do not consider end-user IP information at all when performing encapsulation. Data forwarding and flow mapping to bearers, in these two entities, is done using tunnel endpoint identifier (TEID) fields and radio bearers. Upon attachment, they store enough context information to be able to encapsulate and decapsulate end-user data without the need to process external IP header information. The operation of these two entities can be understood as a natural evolution of the 3GPP architecture from the circuit switching paradigm. However, in practice, PDNs are IP-based networks [1], and IP packets generally contain enough information to be used to identify and map flows, a proof of that being the TFT filters used in the PDN-GW to map traffic and bearers, which are equivalent to the

¹ TFT is a packet filter used to identify a flow, and it is typically based on the 5-tuple (source and destination addresses, source and destination port and protocol). The EPS signaling model used to form user plane paths is based on a push-model. That is, upon attachment of a mobile node, path information is pushed to all user plane network entities that store this information as context information. packet matching rules of SDN forwarding nodes.

Third, it is interesting to notice that during the attachment procedure, each node of the user plane path checks, verifies, and stores multiple identifiers in relation to different network functions. At each node forming the user plane path, TEIDs are used for appropriately forwarding general packet radio service (GPRS) Tunneling Protocol (GTP) encapsulated traffic between entities. At the edges, the UE IP address assigned by the PDN-GW (along with other fields of the header of the packet) is used to differentiate incoming flows, while a number of

identifiers are used to identify the UE in different scenarios (e.g., S-TMSI is used for paging of UEs and service request, and S-RNTI is used for radio identification between the UE and the eNB [13]).

All these aspects are simplified in SDN and LISP. At the conceptual level, the former would allow flexible data plane processing by using multiple header fields (including the IP header). For instance, OpenFlow, one popular element of current SDN architectures, allows forwarding rules at nodes based on IP header fields [14]. The LISP architecture also natively handles IP-level information [8] and, in this sense, is IP-centric. This is why the LISP vs. EPS discussion is relevant here. In fact, all xTRs use end-user IP-layer information to encapsulate and forward packets through RLOC space and to implement functions that require identifiers. As a consequence of that, xTRs feature full layer 3 routing functionality and are able to differentiate flows based on an end user's IP layer data, without the need for additional information. As we show below, the possibility to differentiate IP flows in elements of the architecture highly facilitates the implementation of offloading strategies.

DECOUPLING OF THE CONTROL AND USER/DATA PLANES

The EPS architecture aims to introduce a clear separation between control plane and user plane operation. Control plane elements, which are mostly decoupled from the user plane path, handle authentication, privacy, QoS, and mobility functions [1].

However, this decoupling between the two planes has not been developed to its full extent. In particular, when observing the control plane structure of the EPS network, one can notice that the architecture is built around the couple mobility management entity and S-GW (MME/SGW) that is located at the center of the whole system. While the MME only has control plane functionality, the S-GW shares both control and user plane responsibilities. In particular, the SGW acts as a transit point for the signaling exchange between MME and PDN-GW. Interestingly, while most control plane decisions have been decoupled from user plane elements, the responsibility to disseminate them relies on specific interfaces between the PDN-GW and SGW.

One of the founding tenets of SDN is the decoupling between control plane and data plane. Open interfaces between its building blocks are expected to bring network awareness to the applications (and vice versa) and higher flexibility through network programmability. This flexibility inherent to such full decoupling is precisely what EPS is lacking. Furthermore, what is relevant for the requirements under consideration (i.e., offloading, multihoming, and scalability) is that such flexibility is also present in nodes at the edge of the network, in which traffic diversion actually happens. This is done in SDN by applying the appropriate forwarding rules in such nodes. In a similar way, LISP xTRs (at the edge of the network) inherently provide such flexibility by potentially tunneling each flow through a different path, according to the rules configured in the mapping system (control plane).

In this way, the complexity and patchwork introduced by IFOM, MAPCON, S1-flex, or, more recently, NB-IFOM [2–5, 6] would be removed by design. The article reviews this specific case later.

Approach to Architecture Scalability: Push vs. Pull Strategies and Their Consequences

Finally, there is also a key difference between architectures in the strategy adopted to handle interfaces between control plane and user/data plane elements.

The EPS signaling model used to form user plane paths is based on a push model. That is, upon attachment of a mobile node, path information is pushed to all user plane network entities that store this information as context information. In general, a key advantage of push-based signaling models is that path changes are rapidly spread throughout the network. The downside is that network resources are (potentially) wasted by sending messages for setting up and storing state at nodes and thus used for a very low portion of time.

On the contrary, under the LISP paradigm, the interaction between data plane and control plane elements is pull-based, that is, path information is generally requested and cached only when needed. Equivalently, in certain SDN implementations (i.e., reactive flow setup), the first packet of a new flow triggers the setup of state at forwarding nodes by the control plane. This model requires the definition of some extra mechanisms to control changes in path configurations, but it scales better, as nodes only set up and store state information that they need when they need it.

Additionally, in order to ensure scalability, the EPS defines a hierarchical structure of the user plane, where the forwarding path is structured as a tree between the PDN-GW and the eNBs, acting as leaves. Thus, it inherits the rigidity of the circuit-switched world. Using this strategy, access nodes do not need to maintain much state in relation to their users, as they are assigned a default S-GW and PDN-GW to which to send data and from which to receive data. This solution to provide scalability completely removes the flexibility required to offer route optimization, as opposed to what happens with a pull-based strategy.

Feature	EPS	SDN	LISP
Embracement of the IP paradigm	Limited adoption: • per PDN-connection basis, • intermediate nodes do not use end-user IP info for packet, • multiple identifiers	Traffic processing at data plane nodes defined generically through packet match- ing rules, hence also including IP header fields.	Full adoption: • per IP flow basis (5- tuple), • all nodes use end-user IP info, • unique identifier
Decoupling control plane and user plane	Not full decoupling of user and control plane operation (S-GW shares user and control plane operation)	Main design principle of SDN	Separation of data and control plane functional- ity
Scalability	Push-based state and hierarchical user plane topology	Combination of pull- and push-based with arbitrary topologies	Pull-based state with arbitrary user (data) plane structure

Table 1. Summary of EPS design analysis in comparison with SDN- and LISP-based architectures.

SUMMARY OF OBSERVATIONS: MAIN FINDINGS OF EPS DESIGN ANALYSIS

Table 1 summarizes the main findings of EPS design analysis in comparison with SDN- and LISP-based architectures in terms of the basic design principles under discussion.

It can be seen that the EPS presents limited adoption of these key design principles. As a consequence, the EPS faces a series of problems when dealing with more flexible data networking requirements, which are hence handled through various patches (e.g., to implement offloading or multihoming). In the following three sections, we discuss current challenges caused by these limitations. We then propose an evolutionary path for EPS in the sense that with small modifications to 3GPP procedures, the EPS can embrace some of the key SDN and LISP design principles, hence solving by design what otherwise is solved through ad hoc patches.

FLEXIBLE FLOW HANDLING: THE CHALLENGE OF OFFLOADING TRAFFIC

THE CHALLENGE OF OFFLOADING TRAFFIC

Mobile data offloading has become one of the key strategies adopted to face the exponential growth of mobile data in cellular networks. 3GPP approached the problem with proposals like LIPA and SIPTO [15].

LIPA is an offloading technique by means of which a UE through a base station is able to exchange data with IP-capable entities within its local network. SIPTO is an offloading technique by means of which the mobile operator is able to offload certain types of traffic through a network node close to the UE's point of attachment.

This subsection builds on the observation that LIPA and SIPTO are, in fact, solutions that introduce external IP address awareness in elements of the user plane path that do not normally use this information (e.g., eNB). However, as they are currently defined in [15], LIPA and SIPTO developed mechanisms to circumvent the requirement to use external IP addresses with support of multiple PDN connections. In a scenario with full embracement of the IP paradigm in all elements of the architecture, LIPA and SIPTO would reduce to configuring routing tables and rules.

PROPOSED SOLUTION FOR THE CHALLENGE

The EPS architecture uses TFTs whenever an element needs to interpret external IP layer information to classify flows. TFTs are distributed during the attachment procedure with the generation of dedicated bearers, but only those elements that are going to use them (the PDN-GW, the UE, and, in some scenarios, the S-GW) store TFTs as context information. In fact, such TFTs could be seen as equivalent to the packet matching rules one may find in data plane nodes of SDN.

Interestingly enough, transitioning from the current EPS architecture to fully embracing the IP paradigm requires minimal changes to the EPS architecture. Indeed, the proposal here is to extend the use of TFT filters to all the elements in the user plane path. This includes storing TFT information in eNBs and S-GWs in addition to the PDN-GW, which was already using this information. Even more, an analysis of the attachment procedure reveals that during this process enough TFT-related information is carried through all interfaces that it can be exploited and stored locally at each of the user plane elements. As a result, eNBs and S-GWs just need to store this information that was previously ignored.

In order to prove the previous statement, we have analyzed the possibility of using TFT filters in all nodes of the user plane path to map flows to bearers in [16]. The study provides a detailed analysis revealing how none of the interfaces of the EPS architecture needs to be neither modified nor extended to support the dissemination of TFT information to all user plane entities. The flow diagram illustrating the TFT dissemination process specified by 3GPP is shown in Fig. 2. The interested reader will find a detailed description of all the necessary steps in [16]. classify flows. TFTs are distributed during the attachment procedure with the generation of dedicated bearers, but only those elements that are going to use them store TFTs as context information.

The EPS architecture uses TFTs whenever an element needs to interpret external IP layer information to

OFFLOADING WITH A TFT-BASED ARCHITECTURE

With an EPS system embracing the IP paradigm (or generically, an arbitrary header field matching rule), as described above, the problem of offloading is reduced to a question of distributing appropriate TFTs and routing information to affected nodes from the centralized control we discuss in the following section.

In particular, under the proposed scheme, the process of offloading traffic in a SIPTO scenario would not differ much from the process of establishing a dedicated bearer, where the eNB receives a TFT filter associated with the traffic that needs to be offloaded, as well as the alternative (offloading) path to use. It can be noticed here that, once using TFTs, the base station is able to differentiate particular flows and has the possibility to implement SIPTO functionality without requiring that the UE support multi-PDN connectivity, hence making it transparent to the UE.

In the particular case of LIPA, we need to ensure that TFT rules are applied before routing rules [14] to ensure that traffic not meant to be offloaded (i.e., traffic that must traverse the core network) is not routed locally before being tunneled to the core.

DECOUPLING CONTROL AND USER/DATA PLANE FUNCTIONALITY: THE CHALLENGE OF MULTIHOMING

MULTIHOMING

The multihoming problem appears repeatedly in the EPS architecture in various flavors and applied at different network entities. In the

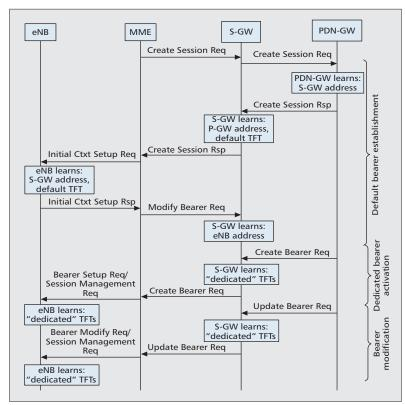


Figure 2. Dissemination of TFTs between all user plane entities.

IFOM (and NB-IFOM in 3GPP Release 13) scenario, multihoming is required so that the end user is able to use more than one access network to send data and the PDN-GW can also send flows through different paths through a single PDN connection. In the MAPCON scenario, multihoming is required so that the UE can use more than one PDN connection through 3GPP and non-3GPP access technologies. Another initiative that may require the configuration of multihomed entities is the introduction of the S1-flex, where the system introduces the mobility management entity (MME) (and its associated S-GW) redundancy. The S1-flex proposal only considers the possibility of having a setup of the type active/multiple-passive S-GW. With this setup, only one S-GW can be active at a given moment of time, and this is the only one the eNB can use to forward data toward the PDNGW.

In all these cases, multihomed elements of the network core face the challenge of also having to multihome their control plane procedures. As a consequence, duplicating user plane functions leads to having to solve a problem in the coordination of control plane functions.

The limited decoupling between the control and user planes in EPS entails additional challenges in multihoming scenarios. However, with fully decoupled control and data planes, as in SDN, multihoming user plane elements (e.g., for load balancing) is not an issue.

PROPOSED ALTERNATIVE FOR THE ARCHITECTURE: FULL DECOUPLING OF CONTROL AND USER PLANE

Since the MME is the central control entity of the EPS, we propose to move all control plane responsibilities of the S-GW to the MME, given the limitations introduced by having control plane responsibilities in user plane elements (e.g., for multihoming). As a consequence, the MME becomes the core responsible for the establishment and maintenance of the user plane path during the attach process and during mobility events.

Therefore, one additional interface must be established between the MME and the PDNGW, which plays the role of S5/S8 interface for control plane information (Fig. 3). Additionally, the S11 interface (between the MME and the SGW) needs to be extended to accommodate those signaling messages that are directly exchanged between the PDN-GW and the SGW.

In [16], we have analyzed the feasibility to move the messages exchanged between the PDN-GW and the MME in the current EPS architecture to the new proposed interface. The study reveals that both the attachment and the mobility procedures can be supported without modification using the new proposed interfaces and with some extension of the functionality provided through the S11 interface. For instance, in the considered procedures [16], out of 10 signaling messages currently exchanged through a combination of S11 and S5 interfaces, 8 are sent through the new interface, and 2 additional messages are sent through S11. As a result, the S5 interface is released from control plane operations. Notice that this article focuses on connectivity and mobility management, given its focus on fundamental design principles underlying the EPS. QoS and security should be given adequate treatment in future refinements, given their importance.

MULTIHOMING WITH FULL DECOUPLING OF USER PLANE AND CONTROL PLANE FUNCTIONS.

Assuming SDN-like full decoupling of control and user/data planes as proposed above, implementing multihoming in the user plane path is reduced to informing the different elements of the multiple options they have to forward data.

An example of this would be the implementation of an advanced S1-flex scenario where the eNB receives a list of alternative S-GWs to use simultaneously. It could be done in two ways. First, the MME can send to the eNB a signaling message (e.g., Initial Context Setup Request/ Attach Accept [13]) including addresses of several candidate S-GWs for the user plane instead of one, as is currently done. Second, the MME can send to the eNB the same signaling message, but several times, with a different S-GW address in each. Similarly, the PDN-GW can receive the same information about candidate S-GWs directly from the MME responsible for this particular user plane path.

The same approach can be followed to implement NB-IFOM and MAPCON scenarios [16], where the MME informs the corresponding nodes about the multiple forwarding options to send and receive information.

APPROACH TO NETWORK SCALABILITY: THE CHALLENGE OF ROUTE OPTIMIZATION

NETWORK ARCHITECTURE AND ROUTE OPTIMIZATION

The logical architecture of the user plane of an EPS system is highly hierarchical, with the PDN-GW being the root of the system and the eNBs located at the leaves. The advantage of this architecture is that it scales when the number of users and eNBs grow without increasing the complexity and requirements of eNBs. The reason is that they just need routing information to reach their corresponding S-GW and PDN-GW, and are completely unaware of other S-GWs and eNBs. However, for this same reason, it is hard to offer the flexibility required by novel scenarios.

More specifically, route optimization (Fig. 4) in this architecture is challenging. For example, when two UEs belonging to the same network are communicating, the flow must traverse the complete hierarchy (up to the PDN-GW) and back to the correspondent UE. Providing direct communications (i.e., route optimization) between eNBs in the current push-based EPS would require that all elements receive and store information about all the rest of elements, and this would not scale.

Alternatively, in a pull strategy, nodes just request the information they need and do not cache information on inactive communications.

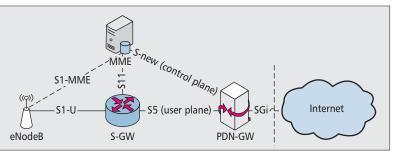


Figure 3. MME with interface to every node.

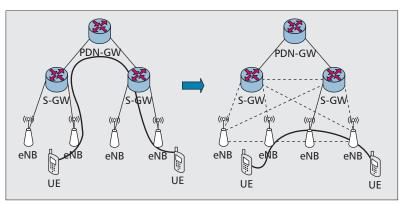


Figure 4. Example of route optimization in an EPS network.

In this way, flexibility and scalability can be simultaneously achieved.

PROPOSED ALTERNATIVE FOR THE ARCHITECTURE: FROM PUSH TO PULL

Following the reasoning above, our proposal is to move from a push-based scheme to disseminate information to a pull-based scheme, where eNBs request information about flows when they require it.

More specifically, the attach procedure would be used to establish the default bearer following regular 3GPP procedures. After that, when the UE generates the first uplink packet of a new flow, the eNB would request (i.e., pull-based) whether a dedicated bearer must be established to support the flow. Such dedicated bearers would not be constrained by the hierarchical architecture and could be established between any two elements of the system (e.g., two eNBs) thanks to the data plane information provided by the control plane. We have analyzed the requirements to use a pullbased strategy to support path formation in EPS systems in [15]. Slight modifications are needed in some EPS procedures, but the basic structure of the procedure can be maintained. For instance, the Initial Context Setup Request/Attach Accept message [13] must contain the destination eNB address.

SCALABILITY AND ROUTE OPTIMIZATION WITH A PULL SCHEME

With the scheme proposed, the problem of route optimization is moved to the control plane, which decides, on a per-request basis, whether a flow must follow the hierarchy up to the PDN-

Challenge	3GPP initiatives	EPS limitations	Proposed solution
Traffic offloading	LIPA, SIPTO	External IP address unawareness in some of the nodes of the user plane; UE needs to sup- port multi-PDN connectivity	Distributing TFTs and routing information to all nodes of the user plane to differ- entiate IP flows
Multi- homing	IFOM, MAPCON,S1-flex, NB-IFOM	Duplicating user plane operation in coordination with control plane func- tionality is an issue because of limited decoupling between planes	Direct interface between MME and PDN-GW for full decoupling of user and control opera- tion
Route opti- mization	X2, LIPA, SIPTO	Push-based approach for path formation and hier- archical user plane topology (forward- ing always through the PDN-GW)	Pull-based approach on a per-request basis and arbitrary topology for data path formation

Table 2. Network challenges, related 3GPP concepts, EPS limitations, and proposed solutions.

> GW or can be routed directly between nodes of the topology.

> As an example, during a handover, X2-based data forwarding would be simplified. When the source eNB receives data for a node that was no longer under its control, it would request the establishment of a dedicated bearer to forward the data and receive information about the destination eNB. As a result, data would be directly encapsulated between the two eNBs without the need for complex logical link setups.

> We focused our above discussion on the route optimization problem among two nodes of the same network. However, the same pull-based approach could be used for LIPA and SIPTO toward local or external nodes, hence benefitting from the same advantages. In this case, offloading rules would not need to be preconfigured in advance, but when the UE actually starts sending data of a given flow, which allows the control plane to dynamically adapt to network conditions in a scalable way.

SUMMARY

This article presents an evolutionary path for EPS toward a more flexible and future-proof architecture to fulfill current and future requirements (e.g., multihoming, offloading, route optimization). Such architectural reasoning exploits design principles that have shown their potential in the SDN and LISP contexts. Our proposal is evolutionary in the sense that the minimum possible subset of modifications to current 3GPP procedures is applied to include the new design principles in EPS.

This article claims that the flexibility and scalability required by novel scenarios can be provided:

- By using TFTs at each data plane node for more flexible IP flow handling (similar to SDN packet matching rules or LISP packet handling at xTRs)
- By introducing a new interface between the MME and the PDN-GW for full decoupling of user and control planes à la SDN
- By applying a pull-based model for ondemand state setup at network nodes for efficient path handling

With the proposed modifications, the above requirements could be natively solved by EPS without the need for ad hoc schemes.

The current data networking challenges, 3GPP initiatives, EPS limitations, and proposed solutions to overcome them are summarized in Table 2.

ACKNOWLEDGMENTS

This work has been partially funded by the Spanish Ministry of Science and Innovation under grant TEC2011-29700-C02-01 and TEC2011-29700-C02-02. The authors would also like to acknowledge the valuable comments of Scott Mansfield and the help of Huub van Helvoort.

REFERENCES

- [1] M. Olsson et al., SAE and the Evolved Packet Core: Driving the Mobile Broadband Revolution, Academic Press. 2009.
- F. Rebecchi et al., "Data Offloading Techniques in Cellu-[2] lar Networks: A Survey," Accepted for publication in IEEE Commun. Surveys & Tutorials, vol. 17, no. 2, 2nd qtr. 2015
- [3] Small Cell Forum, "Integrated Femto-WiFi (IFW) Networks," SCF Release 4, Doc. 033.04.01, Dec. 2013.
- [4] S. Sesia et al., LTE The UMTS Long Term Evolution: From Theory to Practice, John Wiley & Sons, 2009.
- [5] 3GPP. "Release 13 Work Item: IP Flow Mobility support for S2a and S2b Interfaces (NB-IFOM)," Available at: http://www.3gpp.org/DynaReport/WiSpec—640047.htm
- [6] 3GPP TR 23.861 "Network based IP flow mobility V1.11.0," Nov. 2014.
- Open Networking Foundation, "SDN architecture v1.0." [7] ONF technical reference document, June 2014.
- [8] D. Farinacci et al., "Locator/ID Separation Protocol (LISP)," IETF RFC 6830, Jan. 2013.
- [9] OpenDaylight project; available at: http://www.opendaylight.org/
- [10] K. Pentikousis, Y. Wang, and W. Hu. "Mobileflow: Toward software-defined mobile networks," IEEE Commun. Mag., vol. 51, no. 7, July 2013.
- [11] A. Basta et al., "A Virtual SDN-Enabled LTE EPC Architecture: A Case Study for S-/P-Gateways Functions," Proc. IEEE Software Defined Networks for Future Net-
- works and Services, Nov. 2013. [12] C. Matsumoto, "Time for an SDN Sequel? Scott Shenker Preaches SDN Version 2," SDNcentral, Oct. 29, 2014
- [13] 3GPP TS 23.401, "General Packet Radio Service (GPRS) enhancements for Evolved Universal Terrestrial Radio Access Network (E-UTRAN) access v13.0.0." Sept. 2014.
- [14] A. Lara, A. Kolasani, and B. Ramamurthy. "Network Innovation using OpenFlow: A Survey," IEEE Commun. Surveys & Tutorials, vol. 16, no. 1, First Qtr. 2014. [15] 3GPP TR 23.829, "Local IP Access and Selected IP Traf-
- fic Offload (LIPA-SIPTO) v10.0.1," Oct. 2011.
- [16] A. Krendzel, M. Portoles, and J. Mangues, "Fundamental Analysis of the EPS Architecture Facing Future Data Networking Needs," CTTC technical report, Nov. 2012; http://networks.cttc.cat/wp-conavailable at: tent/uploads/sites/2/2013/05/future_eps.pdf

BIOGRAPHIES

MARC PORTOLES COMERAS received his degree in telecommunications engineering from the Technical University of Catalonia (UPC) and is currently working as a software engineer at Cisco Systems Inc. participating in the development of the LISP protocol architecture. Before joining Cisco

he was a research engineer at the Centre Tecnolgic de Telecomunicacions de Catalunya (CTTC) where he participated in multiple R&D projects funded by the EU and the Spanish Government, such as IST-WIP, BeFEMTO, and SYMBIOSIS. His current research interests are on SDN and network virtualization solutions.

JOSEP MANGUES-BAFALLUY (josep.mangues@cttc.cat) received his M.Sc. (1996) and Ph.D. (2003) in telecommunications from UPC, including an Erasmus grant from ENSEEIHT, Toulouse, France. He is senior researcher and head of the communication networks division (networks.cttc.cat) of CTTC and coordinated its IP Technologies Area from 2003 to 2012. He regularly participates in EU (FP6, FP7, H2020), industrial (e.g., Cisco, Orange, Aviat Networks), Spanish, and Catalan research projects, of which six were led by him. His research interests include software-defined networks (SDN) and network functions virtualization (NFV) applied to self-organized mobile networks.

ANDREY KRENDZEL is a senior researcher at Huawei Technologies Oy, Finland, 5G Networks, since October 2013. From 1995 to 2013 he was involved in research activity related to xG (x = 2, 3, 4) networks at CTTC, Tampere University of Technology (TUT), and the Leningrad R&D Telecommunication Centre (LONIIS). He received his Ph.D. degree from TUT in 2005 and his licentiate degree (Candidate of Science) from St. Petersburg University of Telecommunications (SUT) in 2001.

MANUEL REQUENA ESTESO (1974) received his M.Sc. in computer science from the Technical University of Valencia (1998). He formulated his Master's thesis at ENSEA, France. He worked as a software engineer developing telecommunication software solutions (Atos Origin Integration, 1998–2003). Currently, he is the coordinator of the EXTREME Testbed in the Mobile Networks Department of CTTC. Since 2003, he has participated in industrial and publically funded projects in wireless, mobile, and optical networking.

ALBERT CABELLOS received his B.Sc. (2001), M.Sc. (2005), and Ph.D. (2008) degrees in computer science engineering from UPC. In September 2005 he became an assistant professor of the Computer Architecture Department. He is an Editor of the Elsevier Journal on Nano Computer Network and founder of the ACM NANOCOM Conference, the IEEE MONACOM Workshop, and the N3Summit. He has also founded the LISPmob open-source initiative along with Cisco. He has been a visiting researcher at Cisco Systems and Agilent Technologies, and a visiting professor at the Royal Institute of Technology (KTH) and the Massachusetts Institute of Technology (MIT). He has participated in several national (Cicyt), EU (FP7), U.S. (NSF), and industrial projects (Samsung and Cisco). He has given more than 10 invited talks (MIT, Cisco, INTEL, MIET, Northeastern University, etc.) and co-authored more than 15 journal and 40 conference papers. His main research interests are future architectures for the Internet and nano-scale communications.