UPGRADE is the European Journal for the Informatics Professional, published bimonthly at <http://www.upgrade-cepis.org/>

UPGRADE is the anchor point for UPENET (UPGRADE European NETwork), the network of CEPIS member societies' publications, that currently includes the following ones:

- · Mondo Digitale, digital journal from the Italian CEPIS society AICA
- Novática, journal from the Spanish CEPIS society ATI
- OCG Journal, journal from the Austrian CEPIS society OCG
- Pliroforiki, journal from the Cyprus CEPIS society CCS • Pro Dialog, journal from the Polish CEPIS society PTI-PIPS

Publisher

UPGRADE is published on behalf of CEPIS (Council of European Professional Informatics Societies, <http://www.cepis.org/>) by Novática

<htp://www.ati.es/novatica/>, journal of the Spanish CEPIS society ATI (Asociación de Técnicos de Informática <http://www.ati.es/>)

UPGRADE monographs are also published in Spanish (full version printed; summary, abstracts and some articles online) by Novatica, and in Italian (summary, abstracts and some articles online) by the Italian CEPIS society ALSI http://www.alsi.it and the Italian TF portal Tecnoteca http://www.alsi.it and the Italian

<nup.//www.teenoteed.nt>

UPGRADE was created in October 2000 by CEPIS and was first published by Novática and INFORMATIK/INFORMATIQUE, bimonthly journal of SVI/FSI (Swiss Federation of Professional Informatics Societies, <http://www.svifsi.ch/>)

Editorial Team

Chief Editor: Rafael Fernández Calvo, Spain, <rfcalvo@ati.es> Associate Editors: François Louis Nicolet, Switzerland, <nicolet@acm.org> Roberto Carniel, Italy, <carniel@dgt.uniud.it> Zakaria Maamar, Arab Emirates, <Zakaria. Maamar@ zu.ac.ae> Soraya Kouadri Mostefaoui, Switzerland, <soraya. kouadrimostefaou@unifr.ch>

Editorial Board

Prof. Wolffried Stucky, CEPIS Past President Prof. Nello Scarabottolo, CEPIS Vice President Fernando Piera Gómez and Rafael Fernández Calvo, ATI (Spain) François Louis Nicolet, SI (Switzerland) Roberto Carniel, ALSI – Tecnoteca (Italy)

UPENET Advisory Board

Franco Filippazzi (Mondo Digitale, Italy) Rafael Fernández Calvo (Novática, Spain) Veith Risak (OCG Journal, Austria) Panicos Masouras (Pliroforiki, Cyprus) Andrzej Marciniak (Pro Dialog, Poland)

English Editors: Mike Andersson, Richard Butchart, David Cash, Arthur Cook, Tracey Darch, Laura Davies, Nick Dunn, Rodney Fennemore, Hilary Green, Roger Harris, Michael Hird, Jim Holder, Alasdair MacLeod, Pat Moody, Adam David Moss, Phil Parkin, Brian Robson

Cover page designed by Antonio Crespo Foix, © ATI 2005 Layout Design: François Louis Nicolet Composition: Jorge Llácer-Gil de Ramales

Editorial correspondence: Rafael Fernández Calvo <rfcalvo@ati.es> Advertising correspondence: <novatica@ati.es>

UPGRADE Newslist available at http://www.upgrade-cepis.org/pages/editinfo.html#newslist

Copyright

Povatica 2005 (for the monograph and the cover page)
 CEPIS 2005 (for the sections MOSAIC and UPENET)
 All rights reserved. Abstracting is permitted with credit to the source. For copying, reprint, or republication permission, contact the Editorial Team

The opinions expressed by the authors are their exclusive responsibility

ISSN 1684-5285

Monograph of next issue (June 2005): **"Free Software Engineering"** (The full schedule of **UP**GRADE

is available at our website)

The European Journal for the Informatics Professional

http://www.upgrade-cepis.org Vol. VI. issue No. 2. April 2005

Monograph: IPv6 - More than A Protocol

(published jointly with Novática*)

Guest Editors: Jordi Domingo-Pascual, Alberto García-Martínez, and Matthew Ford

Presentation

2

5

9

15

19

49

IPv6: A New Network Paradigm — Jordi Domingo-Pascual, Alberto García-Martínez, and Matthew Ford

- IPv6 Deployment State 2005 Jim Bound
- Internet Protocol version 6 Overview Albert Cabellos-Aparicio and Jordi Domingo-Pascual
- Transition of Applications to IPv6 Eva M. Castro-Barbero, Tomás P. de Miguel-Moro, and Santiago Pavón-Gómez
- Service Deployment Experience in Pre-Commercial IPv6 Networks — Rüdiger Geib, Eduardo Azañón-Teruel, Sandra Donaire-Arroyo, Aurora Ferrándiz-Cancio, Carlos Ralli-Ucendo, and Francisco Romero Bueno
- 27 Security with IPv6 Latif Ladid, Jimmy McGibney, and John Ronan
- 31 Tools for IPv6 Multihoming Marcelo Bagnulo-Braun, Alberto García-Martínez, and Arturo Azcorra-Saloña
- 36 NEMO: Network Mobility in IPv6 Carlos J. Bernardos-Cano, Ignacio Soto-Campos, María Calderón-Pastor, Dirk von Hugo, and Emmanuel Riou
- 43 IPv6 Status in The World and IPv6 Task Forces Jordi Palet-Martínez

MOSAIC

- Mobile Networks QoS and Micromobility Coupling: Improving Performance in Integrated Scenarios — Luis-Ángel Galindo-Sánchez and Pedro-Manuel Ruiz-Martínez
- 56 Performance Analysis The Design of A Dynamic Zero-Copy Communication Model for Cluster-Based Systems — *Appolo Tankeh and Dominique A. Heger*
- 64 News & Events: European Commission; ECDL; EUCIP AICA, Italy; IPv6 Summit - ATI, Spain

UPENET (UPGRADE European NETwork)

66 From Pro Dialog (PTI-PIPS, Poland) IT Teaching Today's Concepts of Teaching Computer Science Basics and Occupational Profile of Software Engineer — Henryk Budzisz, Krzysztof Kadowski, and Walery Suslow

73 From **Novática** (ATI, Spain) Information Society Beyond The Internet: The Digital Universal Network — *Fernando Sáez-Vacas*

* This monograph will be also published in Spanish (full version printed; summary, abstracts, and some articles online) by **Novática**, journal of the Spanish CEPIS society ATI (*Asociación de Técnicos de Informática*) at http://www.ati.es/novatica/, and in Italian (online edition only, containing summary, abstracts, and some articles) by the Italian CEPIS society ALSI (*Associazione nazionale Laureati in Scienze dell'informazione e Informatica*) and the Italian IT portal Tecnoteca at http://www.tecnoteca.it.

Internet Protocol version 6 Overview

Albert Cabellos-Aparicio and Jordi Domingo-Pascual

IP stands for "Internet Protocol" and it was designed during the 1970s with the purpose of interconnecting heterogeneous network technologies. IP was a huge success, and made it possible to create today's Internet. Currently, the Internet is predominantly using the fourth version of IP (IPv4), however the huge success of the Internet is pushing IPv4 to its limits. The Internet Engineering Task Force (IETF) designed IPv6 to become the replacement for IPv4. IPv6 solves most of the major problems of IPv4 and has several new features. This paper presents an overview of the IPv6 protocol, discussing its operation, its addressing architecture, its header format, the neighbor discovery protocol and one of the major issues of IPv6: how to transition from IPv4; presenting a set of transition mechanisms that provide communication between IPv4 and IPv6.

Keywords: Extension Headers, IPv6, IPv6 Header Format, IPv6 Addressing, Neighbor Discovery, Transition Mechanisms.

1 Introduction

IP stands for "Internet Protocol" and it was designed during the 1970s with the purpose of interconnecting heterogeneous network technologies. IP was a huge success, and made it possible to create today's Internet. Currently, the Internet is predominantly using the fourth version of IP (IPv4) [1] however the huge success of the Internet is pushing IPv4 to its limits.

During the 1990s several problems related with IPv4 were raised at the Internet Engineering Task Force (IETF) [2]. IPv4 uses a 32-bit field to identify host interfaces (commonly known as Internet Addresses). When IPv4 was designed 32 bits were enough and it was never designed to support such a big network as the Internet. This 32-bit field is becoming restrictive nowadays, an Internet Address is scarce; this has caused the appearance of Network Address Translation (NAT) and other mechanisms that, while they permit communication using a single IPv4 address, they break the principles of the Internet. The Internet architecture is based on the end-to-end principle [3] where all the end hosts can communicate between each other without any impediment. The imposition of NAT slows down Internet growth and the creation of new services and applications. For these reasons the IETF began to design a successor to IPv4: IPv6 ((Internet Protocol version 6).

IPv6 [4] is the new version of the Internet Protocol and it has several improvements. It has extended addressing capabilities; the address field is 128-bits in length. With IPv6 we a have a far greater address space $(3.4 \times 10^{28} \text{ addresses})$, we can connect more devices to the Internet without breaking the end-to-end principle, create a complex address hierarchy and benefit from simpler configuration. IPv6 also provides an improved header format and routers are able to process the IPv6 header in a more efficient way. Options (e.g mobility and security) are a patch in the IPv4 header but, in IPv6, such features are part of the protocol (using the new extension header format). In summary, the Internet will be even more scalable with IPv6 than with IPv4. The Internet is still using IPv4, but IPv6 is now being widely deployed in research networks, and this deployment is a critical issue. In the future it is possible that the Internet will be IPv6 only but, until that moment, IPv4 and IPv6 must coexist. IPv6 deployment must not disrupt the current

Albert Cabellos-Aparicio is a PhD student in the Computer Architecture Department at the Universitat Politècnica de Catalunya (UPC), Spain. There he received the engineering degree in Computer Science (2001) for which his main research topics were Mobility, QoS management and provision, and IPv6 transition. Currently he is working with several mobility protocols, while starting a PhD in which he is developing research work at the Advanced Broadband Communications Centre (CCABA). Alongside this work he has also taken part in IST projects including LONG (http://long.ccaba.upc.edu), and in Spanish research projects including SABA and SAM. Currently he is participating in the E-NEXT NoE and in the EuQoS project. More detailed information can be found at <http:// /www.ccaba.upc.edu>. <acabello@ac.upc.edu>

Jordi Domingo-Pascual is Full Professor of Computer Science and Communications at the Universitat Politècnica de Catalunva (UPC) in Barcelona, Spain. There he received an engineering degree in Telecommunication (1982) and a PhD in Computer Science (1987). In 1983 he joined the Computer Architecture Department. He is co-founder and researcher of the Advanced Broadband Communications Centre of the University (CCABA) that participated in the Spanish National Host and in the PLANBA demonstrator (1994). He was visiting researcher at the International Computer Science Institute in Berkeley (California, USA) for six months. His research topics are Broadband Communications and Applications, IP/ATM integration, QoS management and provision, traffic engineering, IP traffic analysis and characterisation, group communications and multicast. Since 1988 he has participated in the following projects: RACE projects Technology for ATD (R1022) and EXPLOIT; Spanish Broadband projects (PLANBA) AFTER, TR1 and IRMEM; ACTS projects INFOWIN, MICC, and IMMP; IST projects LONG, ENET and EuQoS; EU VI FP NoE E-NEXT; Spanish research projects CASTBA, MEHARI, SABA, MIRA, SABA2, CARISMA and SAM; and in the research project of an experimental next generation network in Catalunya i2CAT. More detailed information can be found in: <http://www.ac.upc.edu/homes/jordid/> and <http://www.ccaba. upc.edu>. <jordi.domingo@ac.upc.edu>

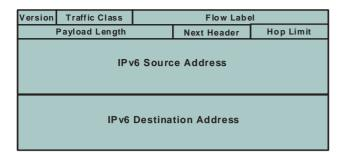


Figure 1: The IPv6 Header Format.

Internet and, somehow, IPv4 and IPv6 must coexist. This is accomplished by special mechanisms, named transition mechanisms, which allow communication between the IPv4 and the IPv6 world. Transition mechanisms have been designed and implemented but they provide less forwarding speed than a native communication (IPv4 with IPv4 or IPv6 with IPv6) and some of them are difficult to deploy.

2 The IPv6 Protocol

2.1 The IPv6 Header

The new IPv6 format header has a fixed size of 40 bytes, IPv4 has a header size of 20 bytes (plus the options, if necessary). Figure 1 shows the IPv6 header format, whose structure is as follows:

- Version (4 bits) à The IP version of the header, in IPv6 this is of course "6". This field is exactly the same as in IPv4.
- Traffic Class (8 bits) à A label used for Quality of Service, similar to the Type of Service field in IPv4.
- Flow Label (20 bits) à This is a new field and it is used to label flows which routers will forward according to different policies.
- Payload Length (16 bits) à The length of the payload; the rest of the packet following the IPv6 header in bytes. Up to 65,536 bytes.
- Next Header (8 bits) à The type of header following the IPv6 header. This field is similar to the IPv4 "Protocol" field, in IPv6 it also carries the next header identification.
- Hop Limit (8 bits) à Decremented at each router, when it reaches zero the packet is discarded. This field is similar to the IPv4 "Time To Live" field.

- Source Address (128 bits) à Address of the originator of the packet.
- Destination Address (128 bits) à Destination address of the packet.

The IPv6 header has fewer fields than the IPv4 header. The checksum is no longer necessary because the probability of a transmit error that forces a packet loss is very low. The IPv4 fragmentation fields (Identification and Fragment Offset) are also removed as it was decided that, for best performance, an IPv6 packet cannot be fragmented en route (only by source hosts and using a special header).

When a host decides to communicate with another one, it has to detect the Maximum Transfer Unit (MTU) in the path [5] and send the packets with the correct size, or use the generalized minimum transfer unit for IPv6 (1280 bytes). As mentioned above, the IPv6 header format has a fixed size, and the header fields are 64-bit-aligned, which allows faster hardware processing by the newest 64-bit network processors.

2.2 IPv6 Extension Headers

In IPv6, optional internet-layer information is encoded in separate headers that are placed between the IPv6 header and the upper-layer header in a packet.

Figure 2 shows how IPv6 extension headers are encoded into an IPv6 packet. IPv6 extension headers provide great flexibility to the IPv6 protocol. Using these special headers, the protocol can be extended to incorporate new functionality in an easy and efficient way. The IPv6 header has a fixed size (40 bytes) and a Next Header pointer that points to the following header, which can be the transport layer header (TCP or Transmission Control Protocol, UDP or User Datagram Protocol, ...) or another Extension Header.

The IPv6 standard defines six types of Extension Headers that, with one exception (Hop-by-Hop) are not examined or processed by any node along the packet's delivery path. IPv4 options are limited by its header size, while in IPv6 there is not a virtual limitation. In general, IPv6 tries to optimize performance by not processing Extension Headers until they are used. In IPv4 options are rarely used [6], however, several aspects of new IPv6 functionality, such as Mobility and Security, rely on Extension Headers..

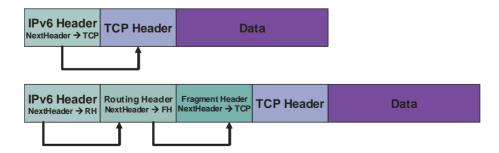


Figure 2: IPv6 Extension Headers.

3 IPv6 Operation

3.1 IPv6 Addressing

IPv6 addresses are 128-bit fields, which uniquely identify a single interface or a group of network interfaces. In addition, we can assign one or more IPv6 addresses to a single network interface. IPv6 has three different types of addresses:

· Unicast à This type of addresses identify uniquely only one network interface. They are the most common type of addresses.

• Multicast à They identify a set of different network interfaces, usually belonging to different nodes. If a packet is sent to a multicast destination address, the packet will be delivered to all the network interfaces identified by this special address.

• Anycast à This type of address is assigned to more than one network interface, and if a packet is sent to an anycast address, it is routed to the "nearest" interface (in terms of routing distance) having that address.

IPv6 addresses are represented as text strings using the "xxxx:xxxx:xxxx:xxxx:xxxx:xxxx" format, where 'xxxx' is a 16-bit hexadecimal value; Figure 3 shows several examples.

Some IPv6 addresses may contain long strings of zero bits, in this case, we can use "::" which indicates one or more groups of 16 bits of zeros. For example, the address "2001:0145:4556:0000:0000:0000:0002" could easily be rewritten as "2001:145:4556::2".

Figures 4 shows the Unicast address basic structure currently used in IPv6.

The text representation of IPv6 address prefixes is similar to the way IPv4 addresses prefixes are written in Classless InterDomain Routing (CIDR) notation; the format used is "IPv6 Address/Prefix-Length". Prefix-Length is a decimal value specifying how many of the leftmost contiguous bits of the address comprise the prefix (in a given routing level). For example, "2001:145:4556::2/48" represents an address with the 48-bit prefix "2001:145:4556".

Unicast addresses belong to different subtypes depending on the scope of the intended recipient; if their scope is the entire Internet they are Global Unicast Addresses; if their scope is only a single link they are called Link-Local IPv6 Unicast Addresses. The first type of unicast addresses have the "subnet prefix" subdivided into "Global Routing Prefix" where its value is assigned to a site, and "subnet ID" where its value is an identifier of a link within the site. The

IPv6 Multicast Address

FEDC:BA98:7654:3210:FEDC:BA98:5678:3321

IPv6 Unicast Address

2001:0145:4556:0000:0000:0000:0000:0002

Figure 3: Textual Representation of IPv6 Addresses.



Figure 4: Unicast Address Structure.

link-local unicast addresses are designed to be used for addressing on a single link for purposes such as automatic address configuration (see next section).

The IPv6 standard defines some special addresses; Table 1 shows the most important ones.

3.2 IPv6 Neighbor Discovery

This protocol [7] solves a set of problems related to the interaction between nodes attached to the same link, defining mechanisms for discovering routers, autoconfiguring nodes and resolving link layer addresses among others. The IPv6 Neighbor Discovery (ND) protocol is similar to the Address Resolution Protocol (ARP) protocol for IPv4, however in IPv6 its functionalities have been extended. Moreover, ND relies on the ICMPv6 [8] protocol that uses network layer multicast. In contrast, ARP depends on different implementations of the link layer.

When two nodes in the same link want to exchange packets, they must know the link-layer address of each other, typically the Ethernet MAC address. In this case, the node that starts the communication sends a special ICMPv6 "Neighbor Solicitation" message to a multicast address asking for the given link-layer address of the destination host. The end-host, upon receipt of this message, replies with a "Neighbor Advertisement" announcing its link-layer address. This procedure operates in a similar way to ARP for IPv4.

In IPv6, nodes are usually configured automatically. IPv6 routers have manually configured prefixes on their interfaces, and send "Router Advertisement" messages periodically, including this prefix and other important parameters. When a node starts up it first configures all its interfaces with a link-local address. This address is created automatically based on the link-layer address, and its purpose is to communicate within the link. Then it must configure a global unicast address in order to be reachable for nodes outside its link. The node listens for Router Advertisement messages that have the subnet prefix embedded in them. Prepending the 64-bit subnet prefix to the automatically generated 64bit interface ID creates a Global Unicast Address. This type of configuration is called "Stateless Autoconfi-guration". IPv6 also supports "Stateful Autoconfiguration" where nodes are configured using DHCPv6 [10] or manually.

3.3 IPv6 Address Architecture

IPv6 is now being widely deployed in research networks and the Internet Assigned Numbers Authority (IANA), through Regional Internet Registries (RIR), is assigning IPv6 addresses. RIPE (Réssaux IP Européens) is the RIR for Eu-

Addresses in CIDR notation	Special Meaning			
::/128	The unspecified address, used when the			
	interface has not an address assigned.			
::1/128	The loopback address, corresponding to			
	127.0.0.1 in Ipv4			
::/96	The IPv4-compatible address used for SIIT, see			
	below			
::FFFF:0:0/96	The IPv4-mapped address is used for SIIT, see			
	below.			
FE80::/10	The prefix for link-local addresses			
FF00::/8	Multicast addresses			

Table 1: IPv6 Special Addresses.

rope, and it is assigning address to ISPs and other entities. The IPv6 addressing assignment policy states [11,12,13] that the 2000::/3 address block will be assigned initially. RIRs will assign/32 prefixes to ISPs; ISPs will assign/48 prefixes to end-sites (such as universities), /64 prefixes will be assigned to end-users (such as Digital Subscriber Line (DSL) users) and finally, if a user needs only one address (and will never be any need for further addresses), a /128 prefix will be assigned. IANA and RIRs will assign adjacent address blocks when possible.

As of February 2005 some 1500 million /48 prefixes have been assigned (to educational entities, commercial ISPs...) with more than 50% belonging to RIPE [14].

4 Transition Mechanisms

It is clear that IPv6 will not be deployed on a "flag day". A huge IPv4 infrastructure is currently deployed and working and a lot of services rely on it, and thus IPv6 deployment must be as smooth as possible. This means that although IPv4 and IPv6 are not compatible, they must coexist for an undetermined period of time. Transition mechanisms provide communication between IPv4 and IPv6 nodes. Several transition mechanisms have been defined but IETF is now focusing on a select set of them.

Transition mechanisms can be divided into three different classes:

- Dual Stack à Both protocols (IPv4 and IPv6) are installed on nodes and routers. If IPv4 communication is desired the IPv4 infrastructure will be used; similarly for IPv6 communication the IPv6 infrastructure will be used.
- Tunneling à IP packets are encapsulated into IP packets creating a "virtual link". We can encapsulate IPv6 packets into IPv4 and travel trough an IPv4 network, or vice versa.
 Translation Mechanisms à IPv4 header is translated to an
- IPv6 header and vice versa following a set of defined rules.

4.1 Dual Stack

Dual Stack is the simplest transition mechanism. It provides communication between all the nodes without encapsulation or translation which are, in general, costly processes. However, it has drawbacks in that the system administrators must maintain two infrastructures, and it does not reduce the demand for IPv4 addresses.

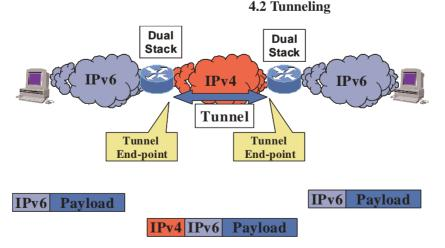


Figure 5: Two Isolated IPv6 Networks Communicating through An IPv4 Infrastructure.

Several types of tunneling transition mechanisms have been defined: Configured Tunnels [15], Automatic Tunnels and 6to4 [16]. In general, their main objective is to allow communication between isolated IPv6 hosts or networks through IPv4 networks. Figure 5 shows a tunnel transition mechanism example.

Depending on which type of tunnels are used configuration is done manually (by an administrator) or automatically (through a special IPv6 address, by the user on demand, or using pre-defined bindings between IPv4 and IPv6 addresses). In general, tunneling transition mechanisms are easy to deploy and they are transparent for the IPv6 node, however they must use two IP headers (an overhead) and, in some cases, they must be manually configured providing less scalability, or they must useIPv4 addresses (not reducing the IPv4 address demand).

This approach has been successfully used in the 6BONE network [17] and the LONG project [18] among others. Tunneling transition mechanisms have been defined for the early stage of the IPv6 transition, where few IPv6 infrastructures have been deployed.

4.3 Translation Mechanisms

Translation mechanisms provide communication between IPv4 and IPv6 nodes by translating the IP/ICMP packet headers. Stateless IP/ICMP Translation Algorithm (SIIT) [19] specifies how this translation must be made, these rules are depicted in Table 2.

Network Address Translation- Protocol Translation

(NAT-PT) [20] is based on NAT and follows the SIIT translation rules, with some differences on how IP addresses are translated. While SIIT requires a complex temporal routing mechanism to route IPv4 addresses to IPv6 nodes, NAT-PT can easily assign address from a given set. It can also provide bi-directional communication between IPv4 and IPv6 nodes without changing anything on the nodes, and a considerable experience exists on configuring NAT-based devices.

However, translation is a costly process and it inherits the same problems that NAT has: it cannot provide end-toend security and, if the protocol transports the IP address into the payload and it does not support IPv6 extension headers, therefore it does not support mobility or other new IPv6 features. Despite NAT-PT having been widely used in experimental networks, IETF is currently working on deprecating the current specification because of its low applicability.

5 Summary

IPv6 is version 6 of the Internet Protocol and it has been designed by the IETF as a successor to IPv4. Although it has a great scalability IPv4 was never designed to support a huge network such as the Internet, it is now being pushed to its limits, and that in turn is limiting Internet growth.

This paper presents an overview of the IPv6 protocol, showing its header format and its basic operation. It also discusses the Neighbor Discovery protocol and the IPv6 addressing architecture. One of the major issues of IPv6 is

IPv6 header Field	IPv4 →	IPv6	IPv4 header Field	IPv6 →	IPv4
Version	4	6	Version	6	4
Traffic Class (Class of Service)	Xxxxxxxx	Xxxxxxx (TOS and preference bits copied)	IP Header Length	N/A	5 (no options)
Flow Label	N/A	0	TOS and precedence	XXXXXXXXX	Xxxxxxxx
Payload Length	x	X-size(IPv4 header)- size(IPv4 options)	Total Length	x	X + size(IPv4 header)
Next Header	х	Х	Identification	N/A	0
Hop Limit	Х	X-1	Flags	N/A	MF=0 DF=1
Source Address	A.B.C.D	::FFFF:A.B.C.D	Fragment Offset	N/A	0
Destination Address	E.F.G.H	::FFFF:0:E.F.G.H	TTL	х	X-1
	1		Protocol	Next Header=X	Х
			Header	_	(generated)
			Checksum	-	(generated)
			Source Address	::FFFF:0:A.B.C.D	A.B.C.D
			Destination Address	::FFFF:E.F.G.H	E.F.G.H

 Table 2: SIIT Rules for Translating IPv4 Headers to IPv6 and vice versa.

the transition from IPv4 to IPv6. The paper explains several transition mechanisms that have been defined by the IETF.

IPv6 is now ready for world-wide deployment. Some 1500 million /48 addresses blocks have been assigned by IANA, and the IETF has finalized its standardization. Only minor aspects of the protocol remain experimental. IT vendors have commercial implementations of IPv6 and major Operating System vendors have included IPv6 stacks into their systems.

Acknowledgements

This work was partially funded by the MCyT (Spanish Ministry of Science and Technology) under contract FEDER-TIC2002-04531-C04-02 and the CIRIT (Catalonia's Research Council) under contract 2001-SGR00226.

References

- [1] J. Postel. "Internet Protocol", RFC 791, September 1981.
- [2] The Internet Engineering Task Force (IETF) http:// www.ietf.org.
- [3] D. D. Clark. "Rethinking the design of the Internet: The end to end arguments vs. the brave new world", ACM Transactions on Internet Technology, Vol 1, No 1, August 2001.
- [4] S. Deering, R. Hinden. "Internet Protocol Version 6 (IPv6) Specification" RFC 2460, December 1998.
- [5] J. McCann, S. Deering, J. Mogul. "Path MTU Discovery for IP version 6" RFC 1981.
- [6] P. Fransson, A. Jonsson. "End-to-End measurements on performance penalties of IPv4 options", Global Telecommunications Conference, December 2004.
- [7] T. Narten, E. Nordmark, W. Simpson. "Neighbor Discovery for IP Version 6 (IPv6)", RFC 2461.
- [8] A. Conta, S. Deering. "Internet Control Message Protocol (ICMPv6) for the Internet Protocol Version 6 (IPv6) Specification", RFC 2463.
- [9] S. Thomson, T. Narten. "IPv6 Stateless Address Autoconfiguration", RFC 2462.
- [10] D. Droms, J. Bound, B. Volz, T. Lemon, C. Perkins, M. Carney. "Dynamic Host Configuration Protocol for IPv6 (DHCPv6)", RFC 3315, July 2003.
- [11] R. Hinden, S. Deering, R. Fink, T. Hain, "Initial IPv6 Sub-TLA ID Assignments", RFC 2928, September 2000.
- [12] APNIC, ARIN, RIPE NCC. "IPv6 Address Allocation and Assignment Policy", ripe-267, January 2003.
- [13] R. Hinden, S. Deering. "Internet Protocol Version 6 (IPv6) Addressing Architecture", RFC 3513, April 2003.
- [14] RIPE IPv6 Allocation, Statistics http://www.ripe.net/rs/ipv6/ stats/.
- [15] R. Gilligan, E. Nordmark. "Transition Mechanisms for IPv6 Hosts and Routers", RFC 1933, April 1996.
- [16] B. Carpenter, K. Moore. "Connection of IPv6 Domains via IPv4 clouds", RFC 3056, February 2001.
- [17] 6BONE. Testbed for deployment of IPv6, <http:// www.6bone.net>.
- [18] LONG. "Laboratories over Next Generation Networks" IST-1999-20393. http://long.ccaba.upc.edu.
- [19] E. Nordmark. "Stateless IP/ICMP Translation Algorithm (SIIT)" RFC 2765, February 2000.
- [20] G. Tsirtsis, P. Srisuresh. "Network Address Translation Protocol Translation (NAT-PT)", RFC 2766, February 2000.